

EUI Transfer Partners Platform Guidelines

This document serves as a guide for users of the Transfer Partners Platform. It is intended primarily for prospective applicants responding to the EUI - Innovative Actions Calls for Proposals, as well as urban authorities interested in the transfer component of Innovative Actions.








TABLE OF CONTENTS

1.	HOW TO LOG-IN TO THE PLATFORM?	. 2
2.	HOW TO CREATE A GROUP TO PRESENT YOUR PROJECT IDEA OR YOUR URBAN	
ARE	A?	. 4

DISCLAIMER

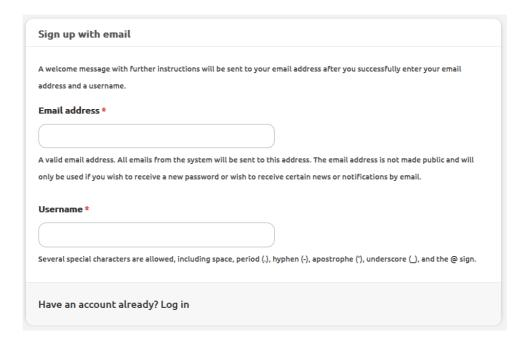
Please note that the European Urban Initiative is not responsible of the material, content and information posted by users on this platform. Users are strictly forbidden to transmit information that is illegal, threatening, libellous, scandalous, obscene, or information that may constitute or encourage behaviour that could be considered criminal or antisocial, likely to lead to prosecution, or a violation of any law. User are invited to report any misuse of the platform at communication@urna-initiative.eu.

1. HOW TO LOG-IN TO THE PLATFORM?

1. First create and account by clicking on Sign up



2. Create your account with you email address and a Username and click on "Create new account"

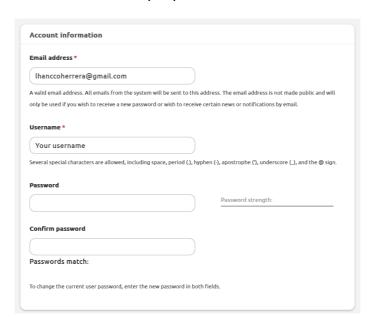


3. Once you submit your registration, a confirmation mail will be sent to the email address provided with a link to set up your password.



test, Thank you for registering at EUI Transfer Matchmaking platform. You may now log in by clicking this link or copying and pasting it into your browser: https://www.transferpartners.urban-initiative.eu/en/user/reset/69/16692... This link can only be used once to log in and will lead you to a page where you can set your password. After setting your password, you will be able to log in at https://www.transferpartners.urban-initiative.eu/en/user in the future using: username: test password: Your password — EUI Transfer Matchmaking platform team

4. Click on the link and set up a password



5. Once your password is confirmed scroll down and click on save.

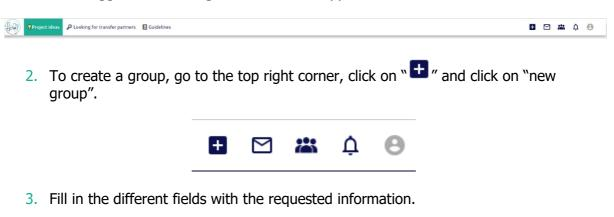


You will be logged in and you can start creating groups to find potential partners.

2. HOW TO CREATE A GROUP TO PRESENT YOUR PROJECT IDEA OR YOUR URBAN AREA?

If you are looking for identifying Transfer Partners, provide a glimpse of the solution you want to implement and a clear description of the type of partners = you are looking by publishing a group under 'looking for project ideas' section. Follow the steps below described for creating such group:

1. Once logged in, following information will appear:



• Title (mandatory)

Please name the group to reflect your project idea or need.



I am (mandatory)

As the group content allows either to publish project ideas or show your interest to become a Transfer Partner, you will need to specify what you are aiming to publish. Please select one of the options, this will help categorise and display your group in the right section of the platform.

lam:*		
0	Applying for a EUI-Innovative Actions Call and I'm looking for transfer partners (I submit my Project Idea)	
\circ	Interested in becoming a transfer partner (I submit a my interest to be Transfer Partner)	

By clicking on "Applying for a EUI-Innovative Actions Call and I'm looking for Transfer Partners (I submit my Project Idea)", your group will be displayed on the page "Project ideas".

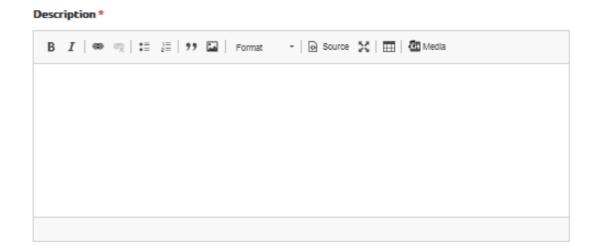
Project Ideas

By clicking on "Interested in becoming a Transfer Partner", your group will be displayed on the section "Potential Transfer Partners".

Potential Transfer Partners

Description (mandatory)

The description field will help you present a glimpse of your **project idea and present the typology of Transfer Partners you are looking for** or **present your interest to become a Transfer Partner of an EUI - IA project**.



It is recommended to use one of the following structures to present the necessary information of what you are looking for:

If you are posting a Project Idea:

About the project: you can briefly describe the innovative solution, where it will be implemented, what challenges you aim to tackle.

Partners you are looking for: you can explain what type of partners/urban areas you are looking for as Transfer Partners.

You are also invited to add any other information that will help other urban authorities to understand your specific needs

If you are posting your interest to become a Transfer Partner:

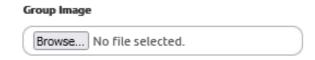
Describe your urban challenges: you can describe the challenges faced on your urban area, where it is located.

What type of innovative solutions are you looking for: you can explain what type of innovative solution you would like to follow.

You are also invited to add any other information that will help other urban authorities to understand your specific needs.

• Group Image (not mandatory)

You are invited to add one image to your group.



Your country location

To help other users filter the list of groups please select your **country location**



Related EUI-IA Call topic

Please select the specific **EUI-IA Call for proposals topic** you aim to participate. Selecting the topic will help users to identify on what specific call you want to participate.



The available topics are in line with the EUI-IA Call for proposals topics.

• Other related topics

To help other users filter the list of groups and ease their search, select the **related topics** of your project idea. Please note that the following list is linked to other specific thematic topics of the EU Cohesion Policy.

Related topics *		
	Air quality	
F	Housing	
□ (Jrban poverty	
	Sustainable use of land	
	Sustainable tourism	
	Social inclusion	
	Social economy	
1	New jobs and skills	
1	Nature based solutions	
	ntegration of migrants and refugees	
	Green technologies	
E	Building renovation	
E	Energy transition	
E	Energy poverty	
	Digital transition	
	Demographic change	
	Culture and Cultural heritage	
	Climate adaptation	
	Citizen engagement	
	Circular economy	
	Carbon neutrality	
	Waste reduction	

4. Once all the above information is filled, you can save and publish your group.



After you have completed all the previous steps, your group will appear under one of the following tabs. Please ensure that you accurately select an option from the "I am" field (**Step 3**), as this will determine the correct placement of your group on the respective page.

Project Ideas Potential Transfer Partners